

Collection of metric for progress reporting: Europa Analytics

13th EMODnet Technical Working Group 04-05 April 2023

Nathalie Tonné, Conor Delaney, Tim Collart

EMODnet Secretariat, WP3 progress monitoring team

The European Marine Observation and Data Network (EMODnet) is financed by the European Union under Regulation (EU) 2021/1139 of the European Parliament and of the Council of 7 July 2021 establishing the European Maritime, Fisheries and Aquaculture Fund and its predecessor, Regulation (EU) No. 508/2014 of the European Parliament and of the Council of 15 May 2014 on the European Maritime and Fisheries Fund.

Collection of progress indicators as of January 2023

- As of January 2023, Q1 2023 (Jan-Feb-Mar) → use of Europa Analytics (for Thematics)
 - Thematics: Grafana Dashboard
 - Data Ingestion: keeps using Grafana Dashboard until centralisation process completed



Process of collection of progress indicators as of January 2023

• Simplification of progress reporting (narrative + spreadsheet)

• Narrative:

- Quarterly:
 - Removal of sections on User feedback, Past & Future events
 - Focus of Communication assets on publications

EASME/EMFF/20xx/1.3.1.x/<u>LotX</u>/SI2.8xxxxx - EMODnet Thematic Lat <u>n*x</u> - NAME Quarterly Progress Report (number)

Contents

1. Highlights in this quarter
2. Identified issues: status and actions taken
3. User feedback
4. Meetings/events held/attended & planned6
5. Communication assets
6. Monitoring indicators
7. Annex: Other documentation attached



EASME/EMFF/20<mark>xx/1.3.1.x/<u>LotX</u>/SI2.8xxxxx - EMODnet Thematic Lot <u>n'X - NAME</u> Quarterly Progress Report</mark>

Contents

1. Highlights in this quarter	3
2. Identified issues: status and actions taken	4
3. Communication assets	5
4. Monitoring indicators	7
5. Annex: Other documentation attached	9

Process of collection of progress indicators as of January 2023

- Simplification of progress reporting (narrative + spreadsheet)
 - Narrative:
 - Interim/final:
 - Retention of all sections

EASME/EMFF/20xx/1.3.1.x/LotX/SI2.8xxxxx – EMODnet Thematic Lot n°X - NAME

Interim/Final Progress Report

Contents

. Introduction	1. Intr
. Update on the Tasks4	2. Upo
. Work Package updates	3. Wo
. Identified issues: status and actions taken6	4. Ide
. Allocation of project resources	5. Allo
. User feedback	6. Use
. Meetings/events held/attended & planned9	7. Me
. Communication assets	8. Cor
. Monitoring indicators	9. Mo
0. Recommendations for follow-up actions by the EU15	10.
1. Annex: Other documentation attached16	11.

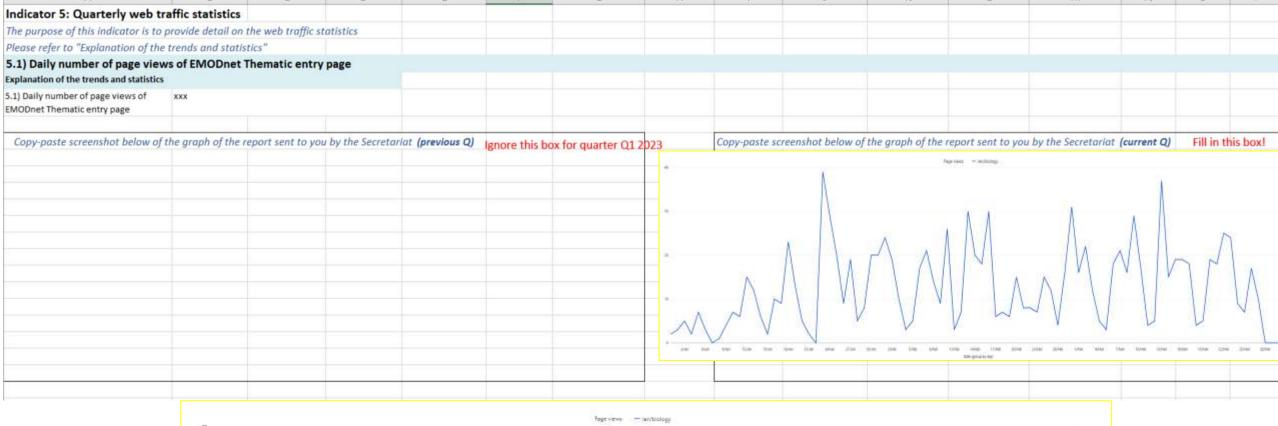
 Note: Communication assets does NOT include ppt presentations

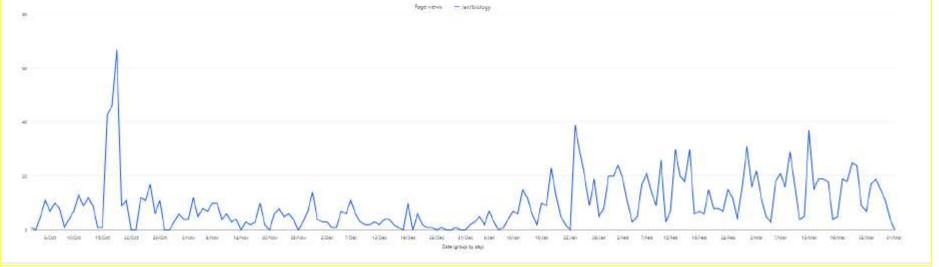


Collection of progress indicators as of January 2023

- Spreadsheet:
 - Quarterly & Interim/Final
 - Removal, focusing on the most relevant
 - Mix of manual collection and Europa Analytics
 - Europa Analytics statistics sent to you by Secretariat at end of Q

Data & data product availability: status overview of the data & products available on + their geographic coverage				
Indicator 1A: Volume & coverage of available thematic data	manual collection by thematic			
Indicator 2A: Volume & coverage of available thematic data products	manual collection by thematic			
come to standard approach for geographic coverage (taking into account EEA shapefile) we can all metric against				
Data and data product usage: download frequency by users (both manual and web service)				
Indicator 1B: Usage of data	manual collection by thematic			
Indicator 2B: Usage of data products	manual collection by thematic			
Data availability: volume and type of data supplied by organisations to EMODnet, to be aware of the data sharing potential of incoming datasets				
Indicator 3: Internal and external organisations supplying data	manual collection by thematic			
User information: high-level information on users				
Indicator 5: User download statistics	-manual collection			
Indicator 6: Use case views	collected by Europa Analytics (collected, but not reported in spreadsheet)			
Web traffic: information on how EMODnet data and products are used, high-level information on users				
Indicator 7: Visibility & Analytics	-collected by Europa Analytics			
Indicator 8: Technical monitoring	-collected by Europa Analytics			
Indicator 9, 10, 11: Visibility & Analytics for web pages and web sections, Average visit duration for web pages collected by Europa Analytics				
Indicator 5.1: Daily number of page views of EMODnet <theme> entry page</theme>	collected by Europa Analytics			
Indicator 5.2: Quarterly total number of visitors, page views, unique page views and percentage of returning visitors collected by Europa Analytics				
	13th EMODnet Technical Working Group Meeting, 04-05 April 2023 🛛 🌌 💷 🕬			






2023 Interim/Final reports

- 2023 Annual (final) reports → combination of <u>Grafana Dashboard</u> & <u>Europa Analytics</u>!
 - Grafana Dashboard: report on web traffic covering period in 2022 your portal was still live
 - Europa Analytics: report on thematic entry page as of 25 January 2023





emodnet.ec.europa.eu

Your gateway to marine data in Europe