

Reporting process as of January 2023: narrative

EASME/EMFF/20xx/1.3.1.x/LotX/SI2.Bxxxxx - EMODnet Thematic Lat n'X - NAME Quarterly Progress Report (number) Contents 1. Highlights in this quarter ________3 2. Identified issues; status and actions taken..... 4. Meetings/events heid/attended & planned...... 5. Communication assets...... 7. Annex: Other documentation attached.....



EASME/EMFF/20xx/1.3.1.x/LotX/SI2.Bxxxxx - EMODnet Thematic Lot n'X - NAME Quarterly Progress Report

Contents

1. Highlights in this quarter	3
2. Identified issues: status and actions taken	4
3. Communication assets	5
4. Monitoring indicators	7
5. Annex: Other documentation attached	9

All thematics + DIP

Ppt presentations in section 7



EASME/EMFF/20xx/1.3.1 x/LotX/SI2.8xxxx - EMODnet Thematic Lot n*X - NAME

Interim/Final Progress Report

Contents

	1. Int	roduction3
	2. Up	date on the Tasks4
	3. W	ork Package updates5
	4. Ide	entified issues: status and actions taken6
	5. All	ocation of project resources
	6. Us	er feedback8
	7. Me	eetings/events held/attended & planned9
	8. Co	mmunication assets
	9. Mc	onitoring indicators
	10.	Recommendations for follow-up actions by the EU15
	11.	Annex: Other documentation attached
-		TITLE ENTO DITECT FEETINGS TO VOINING STORY INTEGERING, TO SECOND EDES

Reporting process as of January 2023: statistics/spreadsheet – THEMATICS

Quarterly & Interim/Final

- Download stats collected from your servers!
- Europa Analytics statistics sent to you by Secretariat at end of Q

Data & data product availability: status overview of the data & products available on + their geographic coverage

Indicator 1A: Volume & coverage of available thematic data manual collection by thematic

Indicator 2A: Volume & coverage of available thematic data products manual collection by thematic

→ come to standard approach for geographic coverage (taking into account EEA shapefile) we can all metric against

<u>Data and data product usage</u>: download frequency by users (both manual and web service)

Indicator 1B: Usage of data manual collection by thematic from server Indicator 2B: Usage of data products manual collection by thematic from server

<u>Data availability</u>: volume and type of data supplied by organisations to EMODnet, to be aware of the data sharing potential of incoming datasets

Indicator 3: Internal and external organisations supplying data manual collection by thematic

User information: high-level information on users

Indicator 5: User download statistics manual collection

Indicator 6: Use case views collected by Europa Analytics (collected, but not reported in spreadsheet)

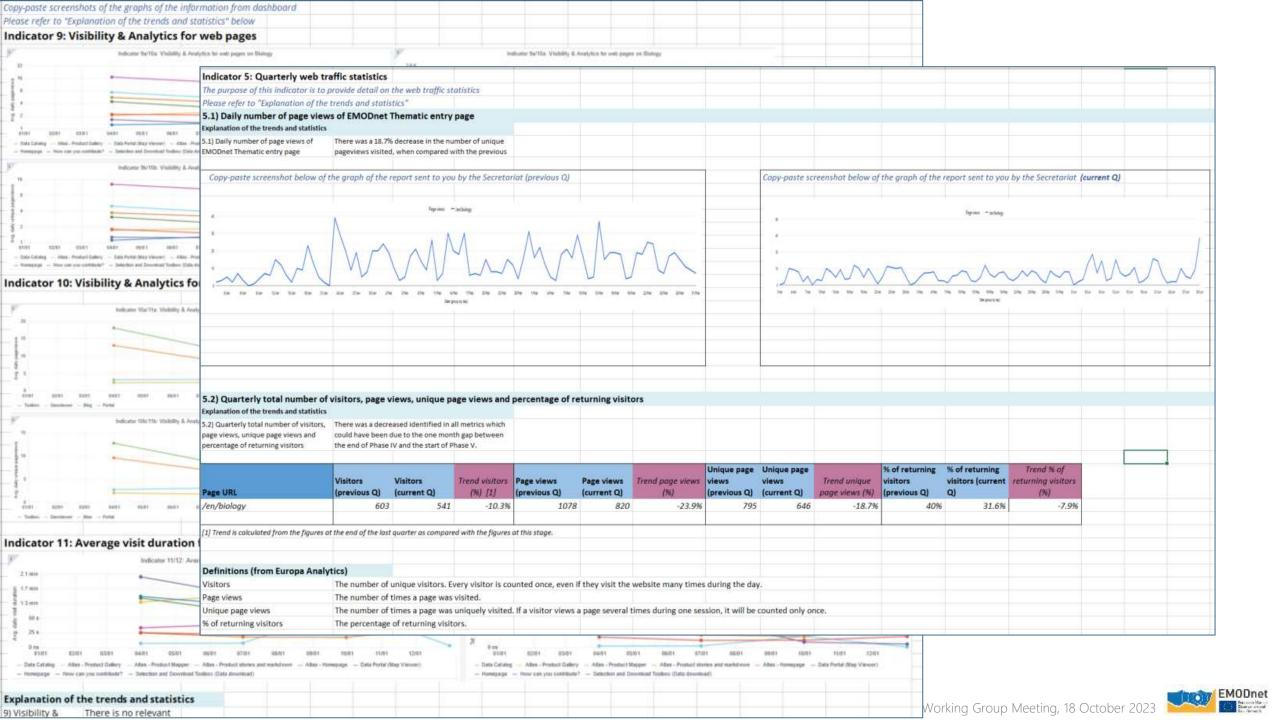
Web traffic: information on how EMODnet data and products are used, high-level information on users

Indicator 7: Visibility & Analytics collected by Europa Analytics
Indicator 8: Technical monitoring collected by Europa Analytics

Indicator 9, 10, 11: Visibility & Analytics for web pages and web sections, Average visit duration for web pages collected by Europa Analytics

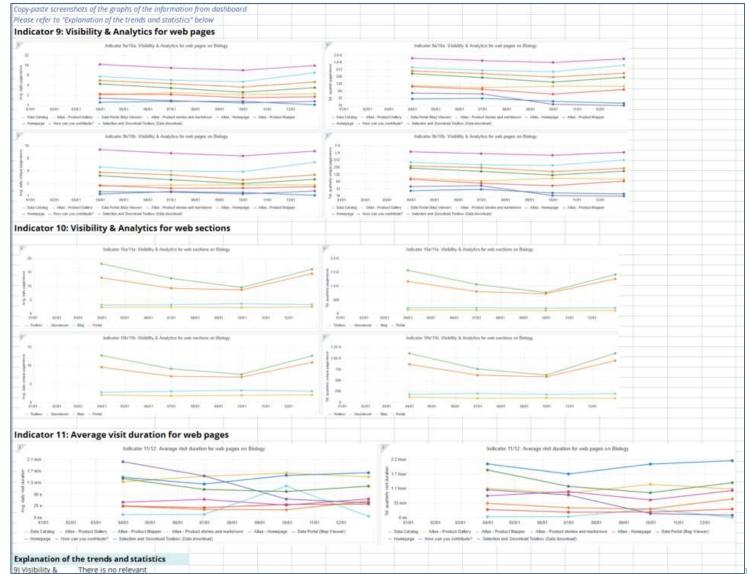
Indicator 5.1: Daily number of page views of EMODnet <Theme> entry page collected by Europa Analytics

Indicator 5.2: Quarterly total number of visitors, page views, unique page views and percentage of returning visitors collected by Europa Analytics




Reporting process as of January 2023: statistics/spreadsheet – DATA INGESTION

Continue using Grafana Dashboard for web traffic stats until centralisation process completed



Reminder to not use the Europa Analytics API

- Please do not use the EA API. Everything that you need should be in the Dashboard.
- Remember that you still need to collect you own data download statistics from your servers.
- In 2024 we will look to gathering download statistics from the EA by tagging download buttons from the mapviewer.



emodnet.ec.europa.eu

Your gateway to marine data in Europe