
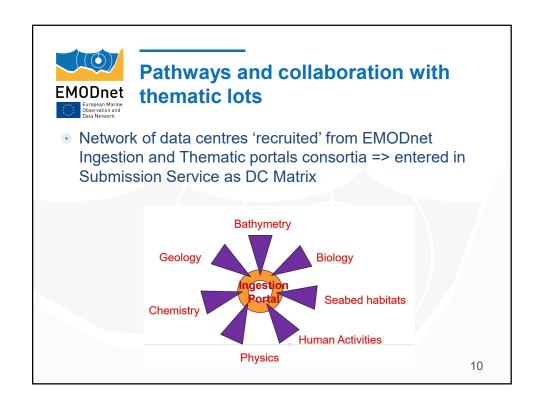


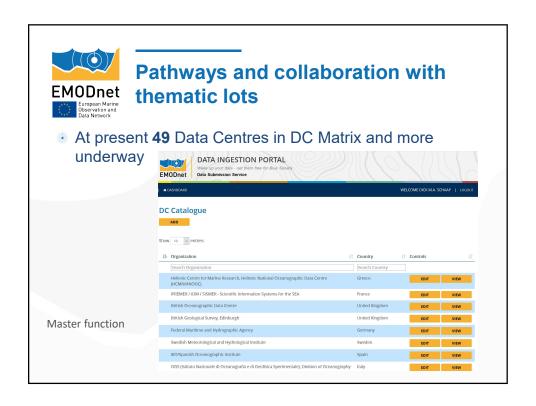



#### **Data Submission service**

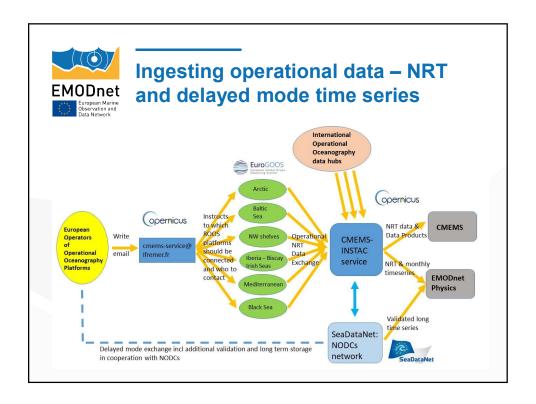
- Distinction between 2 phases in the life cycle of a data submission:
  - Phase I: from data submission to publishing 'as is'
  - Phase II: further elaboration and integration (of subsets) in national, European and EMODnet thematic portals.
- Step 1: Data submitter completes a number of key fields of the submission form and uploads a zip file with the datasets and related documentation;
- Step 2: Data Centre is assigned who reviews and completes the submission form for publishing 'as is' in Summary Service
- Step 3: Data Centre elaborates, where possible, the data sets, resulting in availability in standard formats in EMODnet thematic portals







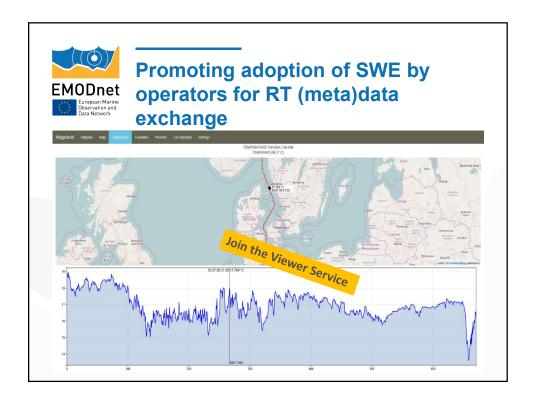






# Ingesting operational data – RT – Sensor Web Enablement pilot underway

- SWE profiles for selected platforms and instruments
- See: https://odip.github.io/MarineProfilesForSWE/
- Supported by controlled vocabularies
- Sensor Observation Servers (SOS) for supporting the flow of metadata and data from platforms
- Pilot Viewing Service for several SOS installations
- Cooperation EMODnet Ingestion and Physics





### Marketing and outreach activities

- Identify potential data sources and data providers
- Reach out to potential data providers
- Motivate data providers to participate with their data submissions
- Market and promote the Data Ingestion service and its function in the overall EMODnet scheme
- DCs as EMODnet ambassadors
- Organisation of national EMODnet days in several countries
- Promotional material: roll-out, bookmarks, poster, standard presentations, leaflets, video
- Links at all EMODnet portals




# **Marketing and outreach activities**



#### **Oceanology International 2018**

- Stand
- Presentations at Workshops





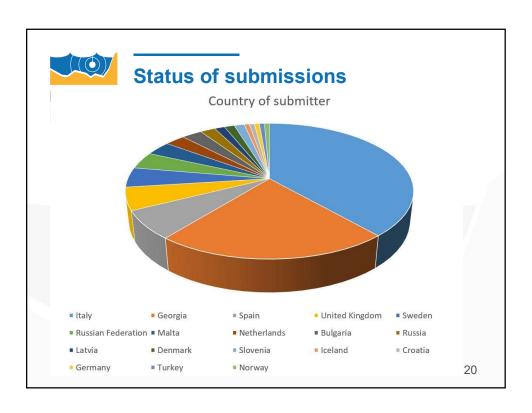
## **Portal statistics**

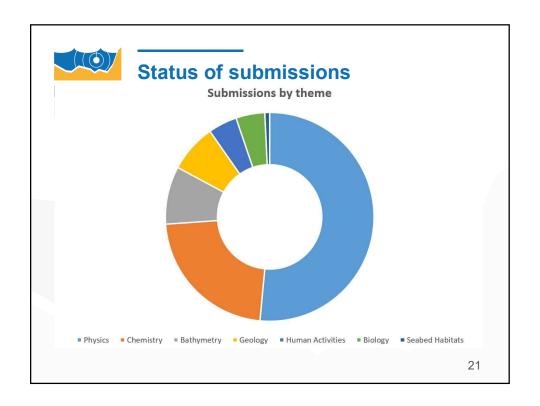
	Month	Unique visitors	Number of visits	Pages	Hits
	Apr-17	5,617	6,128	9,846	19,068
	May-17	5,935	6,424	15,824	25,282
	Jun-17	5,754	6,206	49,675	53,944
	Jul-17	5,789	6,175	51,582	57,601
	Aug-17	7,121	7,563	53,292	59,510
	Sep-17	8,404	9,048	56,856	71,498
	Oct-17	8,260	9,150	60,049	80,101
	Nov-17	9,271	10,409	58,818	76,237
	Dec-17	8,460	9,370	57,147	64,709
	Jan-18	9,207	10,342	62,154	73,552
۱	Feb-18	7,653	8,569	60,311	70,556



#### **Status of submissions**

- At present 148 submissions recorded in different stages of processing
- Of which 78 published at the Summary Service (71 'as is' and 7 'phase II completed')
- Majority from scientific institutes (58); part (20) from industry related to offshore developments such as surveys for new pipelines, harbours, wind farms







## **Project plenary coming**

- Meeting 16 17 April 2018 in Barcelona Spain
- Each country will report national activities, planned events, results, leads, and experiences
- Learning from each other and sharing best practices
- Input for 2<sup>nd</sup> annual progress report

